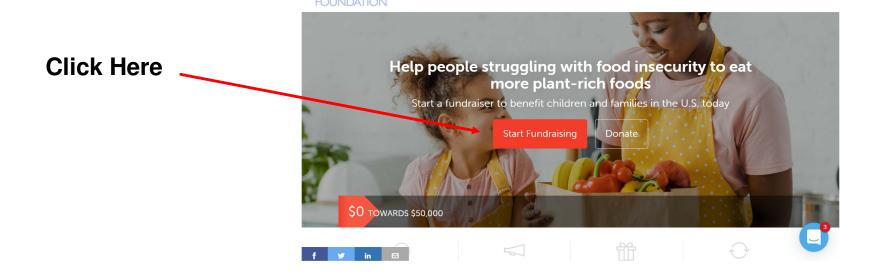
Visit:

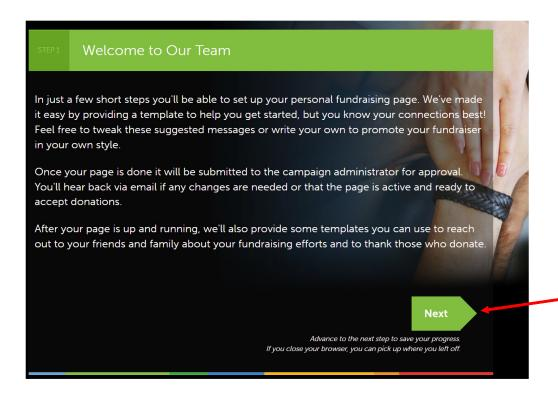
https://helpstophunger.networkforgood.com/projects/125462-plant-forward-virtual-food-drive









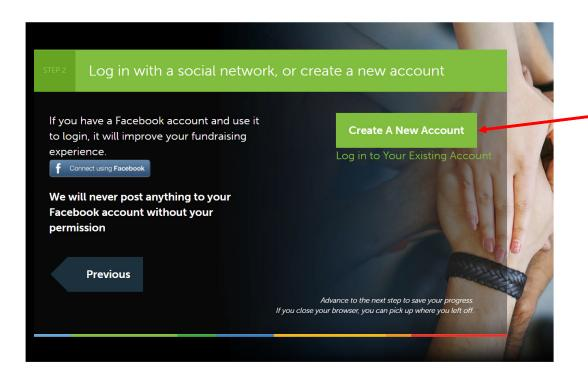


Click Here







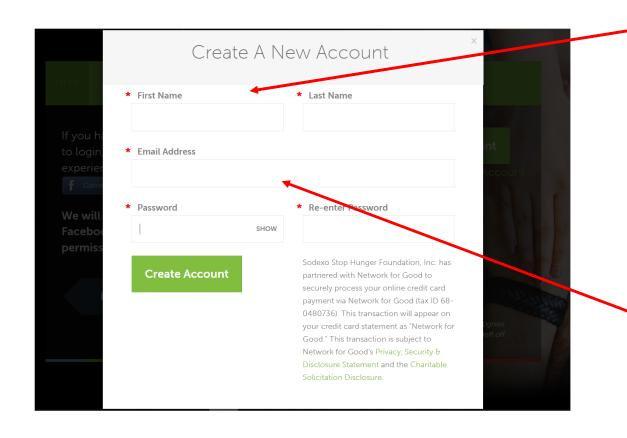


Click Here









Enter your TEAM NAME in the First and Last name sections. For example:

First Name: Sodexo ABC

Last Name: Segment Team

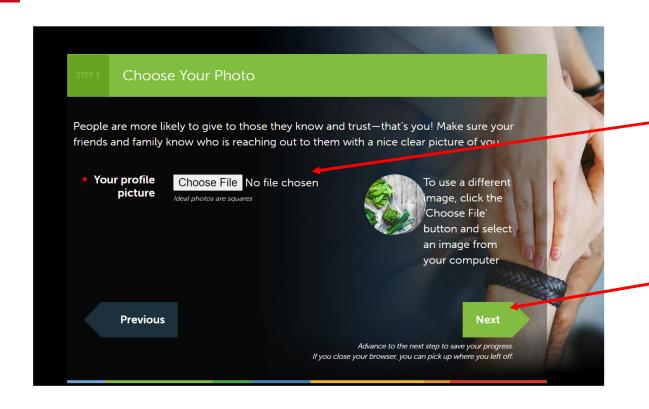
Enter your TEAM MANAGER'S email address in the email address section

Then, create a password and record it in a safe place.









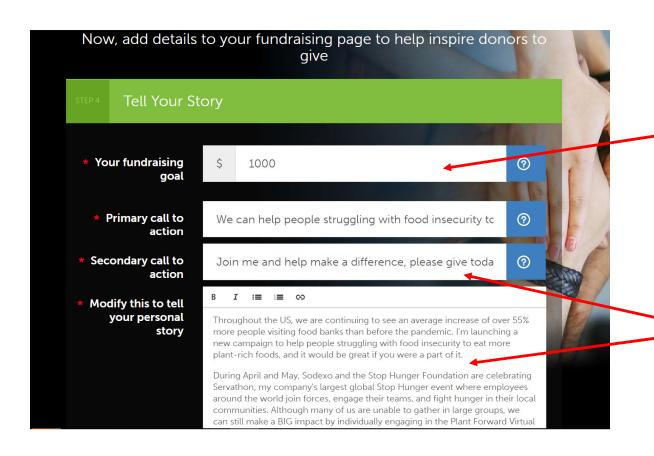
Choose a photo of yourself or a photo representative of your team. You must upload a photo as you cannot skip this step.

Click Here









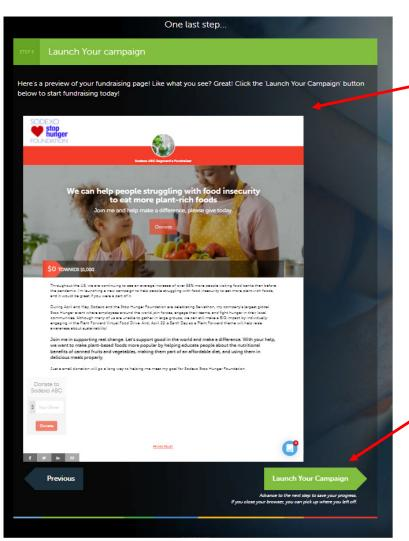
Enter a fundraising goal. We are recommending at least \$1,000. All funds benefit the Sodexo Stop Hunger Foundation or can be directed (at \$1,000 level or more) to a hunger charity (501c3) of your choice. No need to enter any banking or financial information.

For your ease, we have pre-populated the language for this fundraiser. If desired, you can slightly adjust if needed to help personalize the fundraiser.









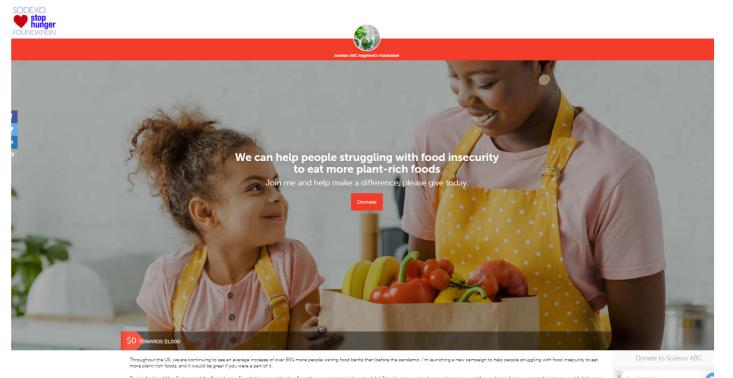
This is a preview of your fundraiser.

Simply click the "Launch Your Campaign" button.









Your fundraiser is ready to go!

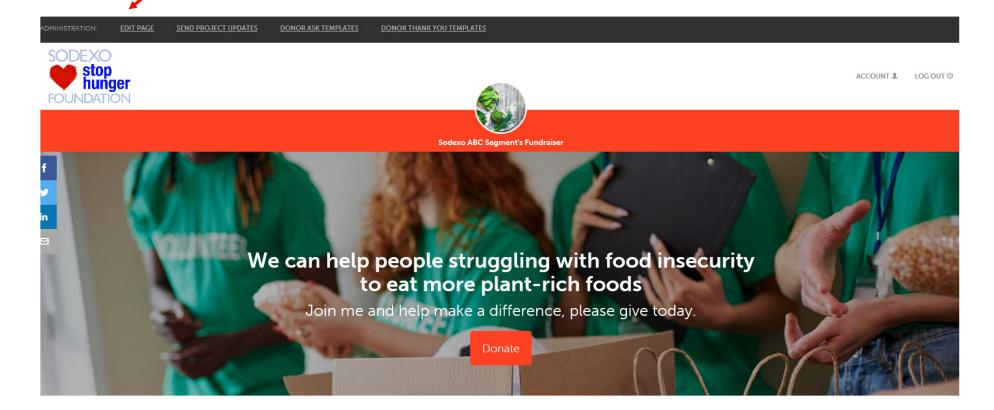
To make edits to your page and to learn more about email, social, and thank you template language, continue on in this document.







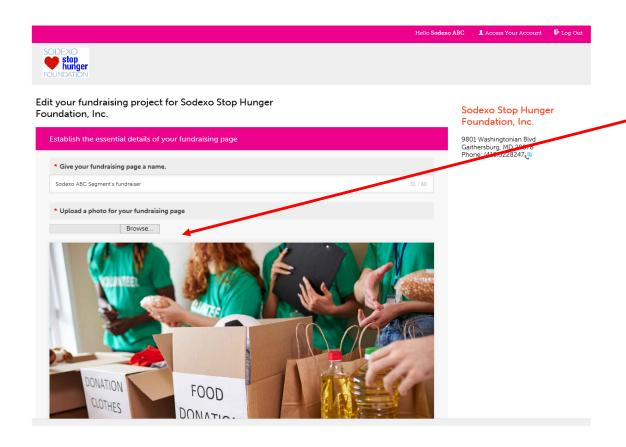
If you need to edit your fundraiser information, click here.









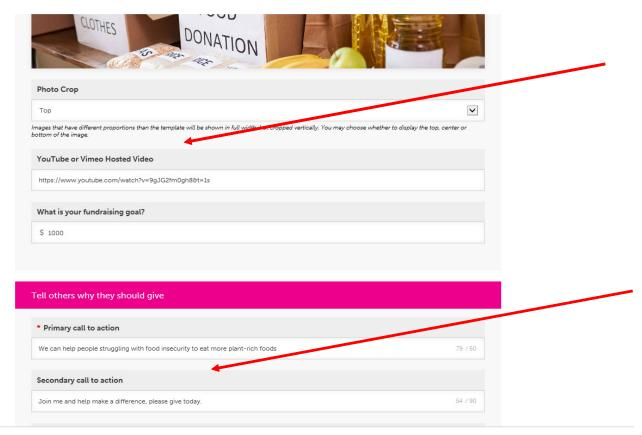


If you would like to choose another cover photo, click the browse button and select a new photo









If you would like to choose another video, you can paste the link to the video. They must be videos from YouTube or Vimeo.

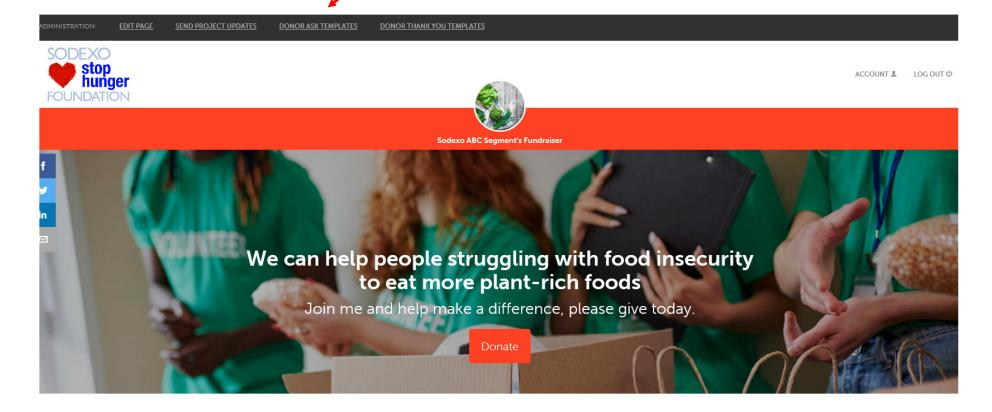
If you need to make other changes to your fundraising page, follow the prompts and fill in the boxes. Hit Save and Preview button at the bottom of the page.







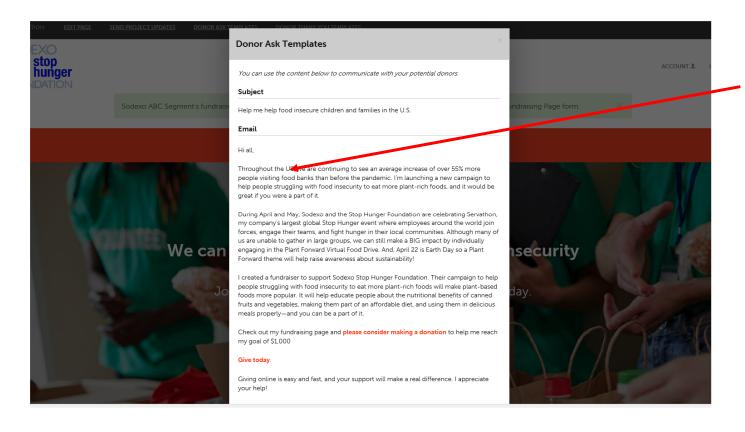
To get email language and a social media post language to help advertise your fundraiser, click here.









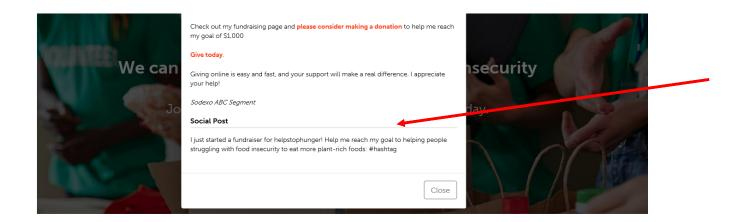


You can copy the content and paste in your email browser and just add your contacts in your email system to share immediately.









You can copy the "Social Post" content and paste in your social media channels. This is an easy way to get others quickly interested in your fundraiser.





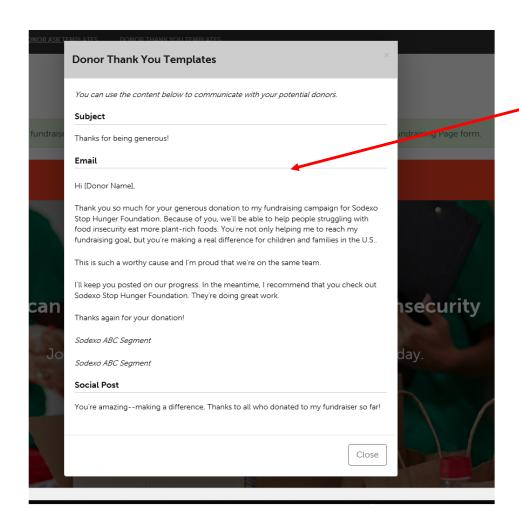


To get donor "Thank you" email language, click here. SEND PROJECT UPDATES DONOR ASK TEMPLATES DONOR THANK YOU TEMPLATES ACCOUNT \$ LOG OUT ₺ We can help people struggling with food insecurity to eat more plant-rich foods Join me and help make a difference, please give today.









You should receive an email for each donation you receive under your fundraising account. Here is the text to send a quick "Thank you" message. Copy and paste the language in your email system.







For questions on setting up your Network for Good Site or for troubleshooting, contact:

Stop Hunger Team Member: Lisa Acuna

lisa.acuna@sodexo.com

After you first set up your page, please continue to log in under your direct fundraising page link or this page to make edits and track your progress:

https://helpstophunger.networkforgood.com/projects/125462-plant-forward-virtual-food-drive

Click the log in button on the upper right-hand section of the page, and use your Team Manager Log in credentials.

Thank you for your time and support!





